

ECM SUBMISSION GUIDELINES

PUB
Catchments & Waterways Department

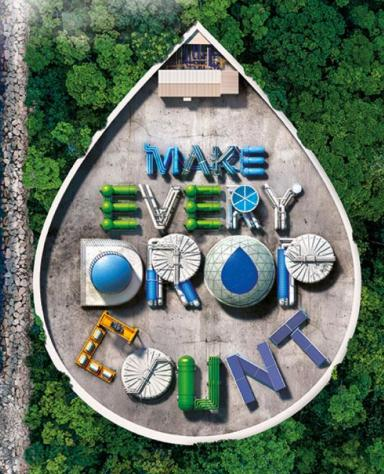


TABLE OF CONTENTS

Submission Requirements

1. ECM Report

- a) Cover Page
- b) Contact Information List
- c) Content Page
- d) Appendix

2. ECM Drawings

- a) Site plan
- b) Cross Section
- c) Longitudinal Section
- d) Naming of Drawings & Title block
- Sites with Multiple Catchments
- Revision to Approved ECM Plan Requirements
- ECM Site Audit Inspection Checklist



1 (a). Cover Page

- i. BCA Project title & Project Reference
- ii. Subtitle on detailed scope of works E.g. Demolition works, road works etc.
- iii. Cover page to be duly endorsed by QECP.

SAMPLE COVER PAGE

BCA PROJECT TITLE

DEMOLITION OF EXISTING XX BLOCK OF XX STOREY WITH XX STOREY APARTMENT ON LOT XXXX, TS/MKXX AT XX ROAD

PROPOSED EARTH CONTROL MEASURES

NAME AND ADDRESS OF OCCUPIER

PREPARED BY:
NAME AND ADDRESS OF QECP

Date (MM/YYYY)



1 (b). Contact Information List

- i. Contract period State the start & end date
- ii. Contact information of stakeholder listed.
 - i. Contractor
 - ii. Developer/Owner
 - iii. QECP
 - iv. Architect
- iii. The following information to be provided for the above:
 - i. Name
 - ii. Company & Company Address (Provide Unit No. if any)
 - iii. Contact Number, Fax and Email
- iv. This page to be duly endorsed by QECP.



1 (c). Content Page

- i. Brief introduction of the projects
- ii. Construction sequence- (e.g. different phases, if any).
- iii. Sub-catchment calculation to be included for different storage ponds on site
- iv. Design capacity of holding pond and cut-off drain
- v. ECM design calculation for Total Suspended Solids (TSS) yield calculation.- *Before & After erosion control*
- vi. Summary Table- Refer to <u>Slide No. 6</u> for details to be included.
- vii. Inspection, Monitoring, Maintenance and Review plan



1 (c) vi. Summary Table

Summary of Total Runoff & Water Treatment Capacity (For All phases if any)

Phase 1

•

Area	Total Site Area (ha)	Max Exposed Area (ha)	Total Runoff Vol. (m³)	Storage Tank Vol. (m³)	Cut-off Drain vol. (m³)	Total Storage Vol.(m³)	Water Treatment plant provided (m³/h)
Area 1	0.24	0.12	62.00	33.00	30.00	63.00	10.00
Area xx	xx	xx	xx	xx	XX	xx	xx

•

•

Phase xx

	Area	Total Site Area (ha)	Max Exposed Area (ha)	Total Runoff Vol. (m³)	Storage Tank Vol. (m³)	Cut-off Drain vol. (m³)	Total Storage Vol.(m³)	Water Treatment plant provided (m³/h)
\	Area 1	xx	xx	xx	xx	xx	xx	xx
	Area xx	xx	xx	XX	xx	xx	xx	xx



1 (d). Appendix

- i. Soil Investigation report. QECPs shall only submit relevant sections of the SI report.
 - i. Limited to 4 Boring logs (up to 20m depth) at various location on site
- ii. Silty water treatment system catalogue *Limit to 1 page*



SUBMISSION REQUIREMENTS – DRAWINGS

2 (a). Site Plan

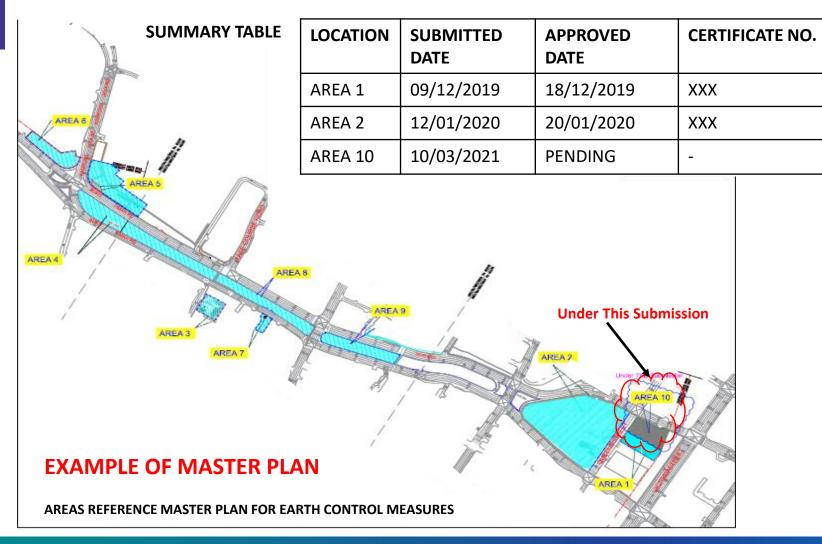
- i. Title block drawing name format: "ECM Site Plan Location"
- ii. Location map of proposed works. Showing at least two road/street names.
- iii. For specific works that are part of a larger project (e.g. MRT/ NSC projects) and spilt into different contracts/parts- An overall master plan showing extent of contract to be included.
- iv. For Sub-catchment plans, QECP is to indicate how the silty runoff will be channelled to storage pond.
- v. At least **5 spot levels** (in SHD) to indicate the profile terrain of the development site. One level should be near the holding pond.
- vi. Drawing scale, general notes, legends & summary table.
- vii. Drawings shall be submitted in colour.
- viii. To be duly endorsed by QECP.

The Layout View of the CAD drawings recommended to be presented in scale of: **1: 100, 1:500 or 1:1000** Whichever is appropriate



SUBMISSION REQUIREMENTS – DRAWINGS

2 (a) iii. Site Plan – Master Plan

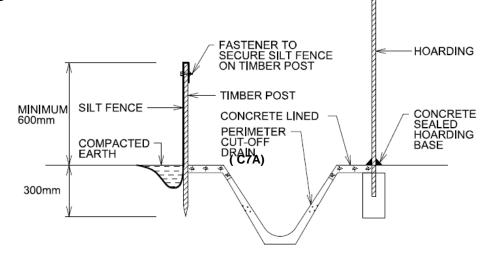




SUBMISSION REQUIREMENTS - DRAWINGS

2 (b). Cross Sections

- Cross-sectional details for the key design elements as shown below shall be provided.
 Please note that this list is not exhaustive and the QECP is to also include any other relevant details.
- Cross sectional details listed:-
 - Cut off drain, silt fence and hoarding;
 - Silt traps
 - Concrete hump, sand bags
 - Holding pond/Storage tank
- To be duly endorsed by QECP.



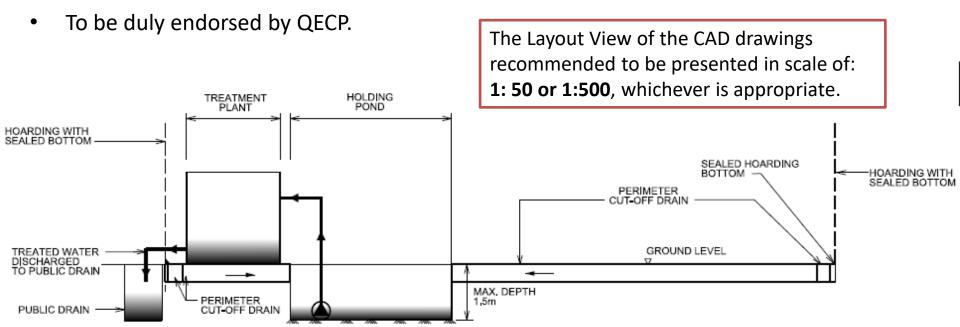
EXAMPLE CROSS SECTION DETAIL OF PERIMETER CUT-OFF DRAIN, SILT FENCE AND HOARDING



SUBMISSION REQUIREMENTS - DRAWINGS

2 (c). Longitudinal Sections

- Longitudinal section details should include:
 - Cut off drain flow, Holding pond, treatment plant and connection to public drain



EXAMPLE LONGITUDINAL SECTION



NAMING OF TITLE BLOCK & DRAWINGS

- If section details are included in the <u>same</u> drawing sheet as Site Plan, section details shall be annotated clearly in the drawing for example "Cross Section A-A"; "Longitudinal Section B-B" etc. The Drawing sheet Title Block shall be labelled as " ECM Site Plan & Sections Location".
- If section details are in <u>separate</u> drawing sheets, the drawing sheet title block to be labelled clearly as "ECM Cross Section – Location"; "ECM Longitudinal Section – Location" etc.
- For ECM works that are proposed in multiple phases drawn in the same sheet, each phase shall be clearly annotated as follows: "Site Plan (Phase xx)", where xx is the phase number. If each phase provided in different drawing sheets, the sheet title block to be labelled as "ECM Site Plan (Phase xx) Location"

Drawing Title Block Name:

- ECM Site Plan- Location
- ECM Cross Section A-A Location
- ECM Longitudinal Section B-B- Location



NAMING OF SUBMISSION DOCUMENTS

ECM Report - 1 PDF File	
PDF File Name: "ECM Report – Location"	PDF ECM Report- 13 Yarwood Ave
Drawings – 1 PDF File	
PDF File Name: "ECM Drawings – Location"	PDF ECM Drawings- 13 Yarwood Ave
ECM Report & Drawings shall be submitted in a zip-file:	WATHAWAY E.
Zip folder name: "ECM – Location"	ECM- 13 Yarwood Ave



SITES WITH MULTIPLE CATCHMENTS

- For sites separated into <u>multiple areas</u> with <u>multiple storage ponds</u>:
 - Sub-catchment plans of each area must be submitted, with arrows clearly indicating the flow of water into each storage pond.
 - Physical hump separating the individual catchments to keep the runoff within each catchment shall be provided.
- For Submissions involving <u>multiple catchments</u>(e.g. term contract for cable/water pipe/gas pipe maintenance work), the selected catchment in the E-form shall correspond to the location where works <u>commence first</u>.



REVISION TO APPROVED PLAN REQUIREMENTS

The following information shall be provided:

- 1. Cover letter to explain why the revision to the approved plan is made, the submission number to which the approval was issued and the approval certificate;
- Proposed revised ECM plan with clear indication on the difference before and the revised plan;
- 3. Segregation of clean water (completed/unexposed area) and silty water (exposed area/on going area) and discharge outlet shall be indicated on plan;
- 4. Updated contact particulars list
- 5. Summary table on the following parameters to compare previous and current ECM:

Summary Table

Item	Design Parameters	Previous Approved ECM	Current Revised ECM	
a.	Total Site Area (ha)			
b.	Exposed Area (ha)			
c.	Surface Runoff Volume (m³)			
d.	Total Storage Volume Provided (m³)			
e.	Storage Pond Sizes (m³)			
f.	Treatment Plant Capacity (m³/h)			



ECM SITE AUDIT INSPECTION CHECKLIST

Ver: Aug 2021

	THE SEWERAGE AND DRAINAGE ACT (CAP 294) SITE AUDIT BY BUILDER AND						
	QUALIFIED EROSION CONTROL PROFESSIONAL ON ECM						
Date	ate						
То	Public Utilities Board						
	82 Toh Guan Road Ea	ast					
#03-08							
	Singapore 608576						
	or email to: pub cwen	f@pub.gov.sg					
Instruc	tion						
 This form is to be completed by the Builder <u>and</u> QECP responsible for the implementation and design of Earth Control Measures (ECM) for the project respectively. The builder shall submit to PUB the completed form <u>with site plan and timestamp photos to show that the ECM implementation on site is in accordance with the approved ECM plan, within 2 weeks upon completion of the ECM audit check by the QECP.</u> 							
Particulars of Project							
ECM C	ertificate No.						
Project Reference No.							
Project	Title						

 The ECM Site audit inspection form shall be submitted within 2 weeks upon site audit by QECP and builder to the address or via email: pub_cwenf@pub.gov.sg

To include photos & site plan

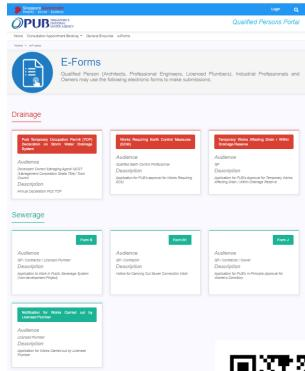


USEFUL RESOURCES ON ECM

For assistance/ enquiry: PUB BPU email PUB BPU@pub.gov.sg.

BPU Qualified Persons Portal

via Singpass Login



https://bpu.pub.gov.sg/Forms/EForms



PUB Website - ECM

For latest circular & references



https://www.pub.gov.sg/drainage/earthcontrolmeasures





